touchEXPERT OPINIONS

# Can we reach our goals for seizure management in drug-resistant focal epilepsy?



# Disclaimer

- Unapproved products or unapproved uses of approved products may be discussed by the faculty; these situations may reflect the approval status in one or more jurisdictions
- The presenting faculty have been advised by touchIME to ensure that they disclose any such references made to unlabelled or unapproved use
- No endorsement by touchIME of any unapproved products or unapproved uses is either made or implied by mention of these products or uses in touchIME activities
- touchIME accepts no responsibility for errors or omissions



# Drug-resistant epilepsy: What does it mean for patients?

### **Dr Christian Brandt**

Bethel Epilepsy Centre Mara Hospital, Bielefeld, Germany





Prevalence of drug-resistant epilepsy



- DRE is a significant clinical challenge
- The prevalence of DRE is approximately 30% in epilepsy patients
- The incidence of DRE does not vary geographically



DRE, drug-resistant epilepsy. Kalilani L, et al. *Epilepsia*. 2018;59:2179–93.

# <sup>•</sup> ILAE definition of drug-resistant epilepsy

# DRE refers to the failure of adequate trials of **two** appropriate AED regimens to achieve sustained seizure freedom<sup>1</sup>

Appropriate dose and frequency of a well-tolerated AED for a sufficient length of time (mono- or combination therapy) AED previously shown to be effective in the patient's epilepsy seizure and type, preferably in RCT No seizures or auras for ≥3 times the longest interseizure interval in the 12 months prior to the AED trial

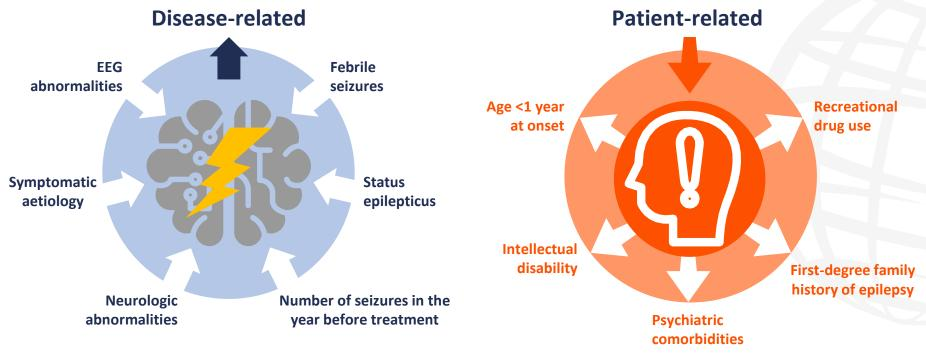
Common deviations from the ILAE definition in DRE reporting:<sup>2</sup>

- Greater or fewer numbers of failed AEDs
- Shorter or longer follow-up period
- Not all components of AED treatment (trial) adequacy included

AED, anti-epileptic drug; DRE, drug-resistant epilepsy; ILAE, International League Against Epilepsy; RCT, randomized controlled trial. 1. Kwan P, et al. *Epilepsia*. 2010;51:1069–77; 2. Kalilani L, et al. *Epilepsia*. 2018;59:2179–93.



Potential risk factors for drug-resistant epilepsy<sup>1,2</sup>





# Quality of life in people with epilepsy

Requirement for screening tools to detect factors that negatively impact QoL

### QoL impairment



Lack of perceived self-mastery

Anxiety

Felt stigma

**High seizure frequency** 

 Depression and anxiety are often under-diagnosed in epilepsy with persistent seizures

 Educational, psychological and social interventions may be needed alongside pharmacological therapy



QoL, quality of life. Ridsdale L, et al. *J Neurol*. 2017;264:1174–84.

# **Current approaches to drug-resistant epilepsy: Have we reached our goal?**

### Dr Manuel Toledo

Vall d'Hebron University Hospital Barcelona, Spain





### • Potential causes of pseudo-resistance to AEDs

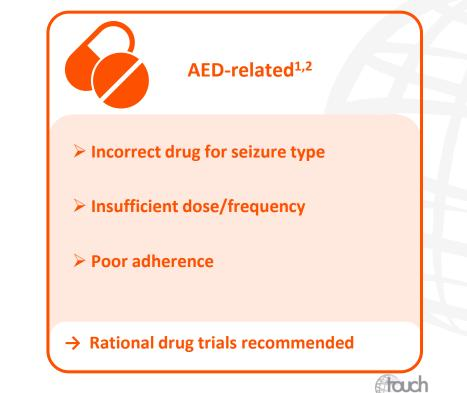
Diagnostic uncertainty and failure to classify patients can contribute to pseudo-refractoriness<sup>1</sup>



### Diagnosis-related<sup>1–3</sup>

### > Incorrect seizure type

- Non-epilepsy syndromes/diagnoses syncope, cardiac arrythmia, migraine, TIA
- Psychogenic non-epileptic seizures
- Potential candidate for surgical treatment
- → Thorough re-evaluation is required

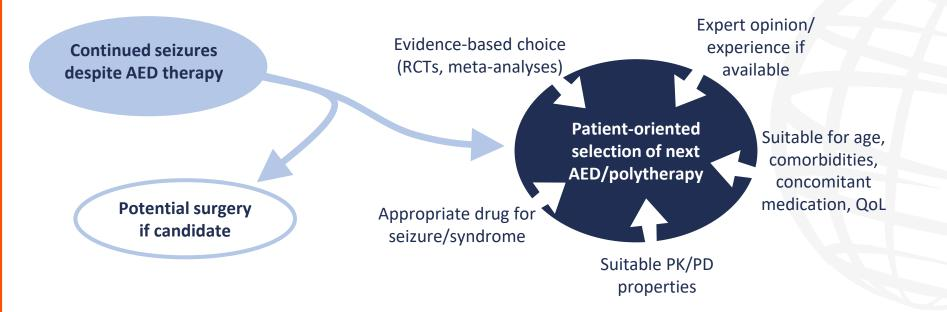


AED, anti-epileptic drug; TIA, transient ischaemic attack.

1. Park KM, et al. J Epilepsy Res. 2019;9:14–26; 2. Dalic L, Cook MJ. Neuropsychiatric Dis Treat. 2016;12:2605–16; 3. Anzellotti F, et al. Front Neurol. 2020;11:461.

Therapy selection in drug-resistant focal epilepsy

Current standard of care relies on a trial and error approach for sequential AED regimens

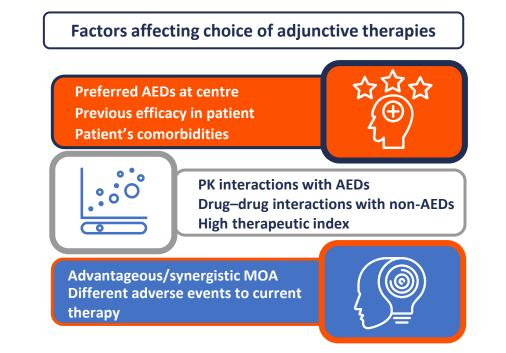




AED, anti-epileptic drug; PK/PD, pharmacokinetics/pharmacodynamics; QoL, quality of life; RCT, randomised controlled trial. Park KM, et al. J Epilepsy Res. 2019;9:14–26.

Polytherapy and management challenges

Concurrent use of AEDs increases the risk of adverse effects and drug-drug interactions



### **Comorbidities to consider**

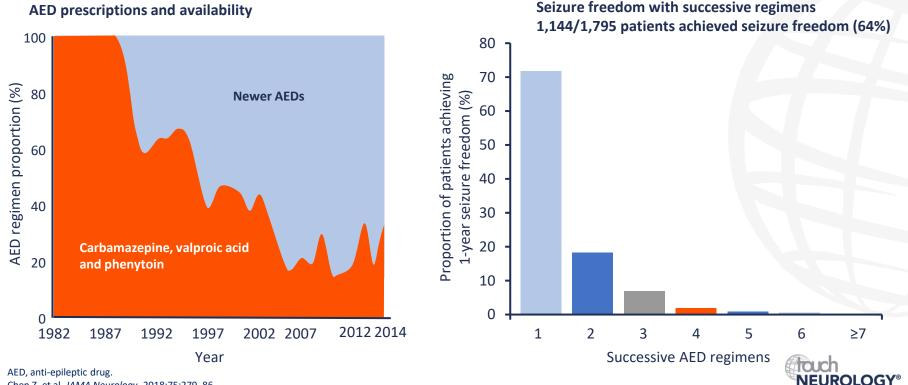
- Psychiatric conditions
- Anxiety/depression
- Cognitive dysfunction
- Tremor/parkinsonism
- Migraine
- Obesity
- Skin rash
- Neuropathy
- Hepatic/renal function
- Cardiac arrythmia
- Atherosclerosis
- Cancer



AED, anti-epileptic drug; MOA, mechanism of action; PK, pharmacokinetic. Park KM, et al. *J Epilepsy Res.* 2019;9:14–26.

### Effect of new AED availability on seizure freedom

**30**-year longitudinal cohort study



Chen Z, et al. JAMA Neurology. 2018;75:279-86.

# Optimizing treatment of patients who are drug-resistant: Is seizure freedom a realistic goal?

### **Prof. Louise Tyvaert**

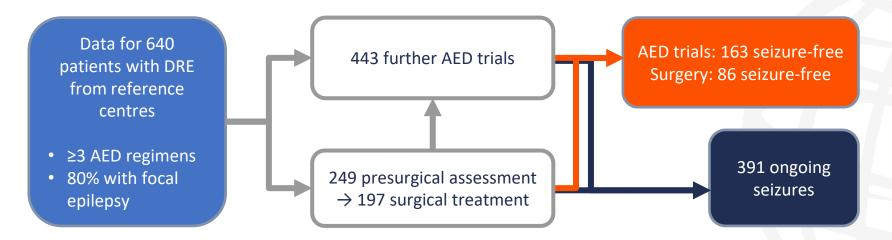
University Hospital of Nancy Nancy, France





# • Treatment trajectories in patients with drug-resistant epilepsy

Scope for ongoing development of novel treatments for DRE

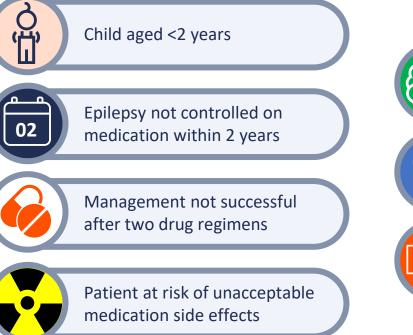


 163 of 443 (37%) of patients who underwent further AED trials achieved seizure freedom for ≥1 year



## Considerations for referral to an epilepsy specialist centre

### One or more criteria are present





### Unilateral structural lesion

Psychological or psychiatric comorbidity

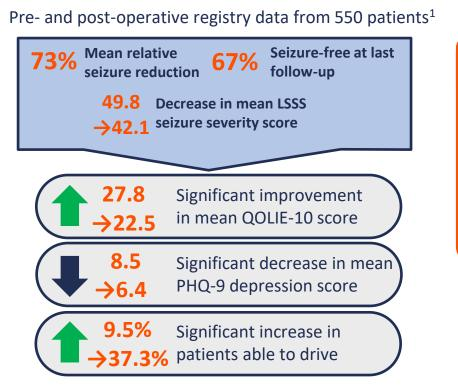


Diagnostic doubt as to nature of seizures/syndrome




NICE Clinical guideline. Epilepsies: diagnosis and management. Updated February 2020. Available at: www.nice.org.uk/guidance/cg137 (accessed October 2020).

# Effect of reduced seizure frequency on QoL and mortality



American Epilepsy Society Guidelines<sup>2</sup>



- Seizure freedom strongly associated with decreased risk of sudden unexpected death
- Not being seizure-free for 1–5 years increased the risk of sudden unexpected death 4.7-fold

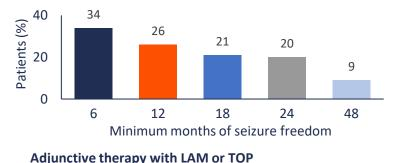


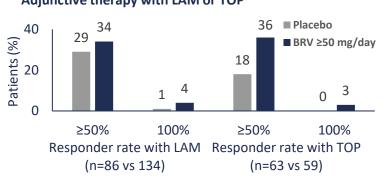
Cl, confidence interval; LSSS; Liverpool Seizure Severity Scale; PHQ-9; Patient Health Questionnaire-9; QoL, quality of life; QOLIE-10, Quality of Life in Epilepsy-10 inventory. 1. Sheikh S, et al. *Epilepsia*. 2019;60:2078–85; 2. Harden C, et al. *Epilepsy Curr*. 2017;19:180–7.

### Potential for seizure freedom with novel agents

### Brivaracetam<sup>1,2</sup>

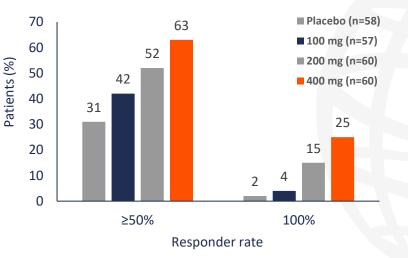
#### Monotherapy (86 adults with ≥6 months' exposure)





### Cenobamate<sup>3</sup>

#### Adjunctive therapy with 1–3 AEDs (European patient subgroup)



- Seizure freedom occurred in 4/15/25% of patients who received 100/200/400 mg cenobamate vs 2% for placebo
- Data consistent with outcomes in overall population



AED, anti-epileptic drug; BRV, brivaracetam; LAM, lamotrigine; TOP, topiramate

1. Arnold S, et al. Epilepsy Res. 2020;166:106404; 2. Benbadis S, et al. Epilepsy Behav. 2018;80:129–34; 3. Brandt C, et al. Eur J Neurol. 2020;27(Suppl. 1):148.